


HALCYONICS IN ACTIVE VIBRATION ISOLATION DESKTOP UNIT



ACTIVE VIBRATION ISOLATION DESKTOP UNIT: HALCYONCS_14

The **halcyonics_i4** is a state-of-the-art active benchtop vibration isolation system from Accurion. Aside from its low-profile carbon design, the **i4** has expanded application capabilities. Main features are the automated transport locking mode and fully automatic load adjustment which makes the handling extremely straightforward.



AFM image of: SiC (0001) wafer with 1–3 monolayers of graphene, evaporated with gold – formation of approx. 1 nm high gold-clusters without and with active vibration isolation

It takes only a few seconds to start up the halcyonics_i4. No adjusting or tuning is required. The control panel is selfexplanatory and the entire system is controlled by only three buttons. This enables the user to completely concentrate on the application.

Because of its slim dimensions and broad load range, the **halcyonics_i4** is a multifunctional active vibration isolation system for a variety of applications. This allows you flexibility for future applications with just one model – **the halcyonics_i4**.

One accessory to our active vibration isolation systems are specially designed welded support frames. These frames feature a high horizontal and vertical stiffness and are the ideal basis for the optimal isolation performance of our systems. Different sizes of support frames are available to meet the requirements of our customers.






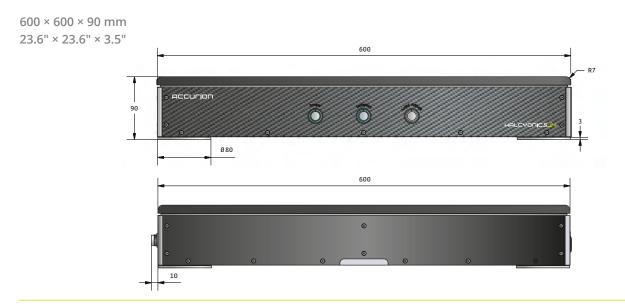
GBS smartWLI on halcyonics_i4

Opto CylinderInspector on halcyonics_i4


400 × 500 × 90 mm 15.7" × 19.7" × 3.5"

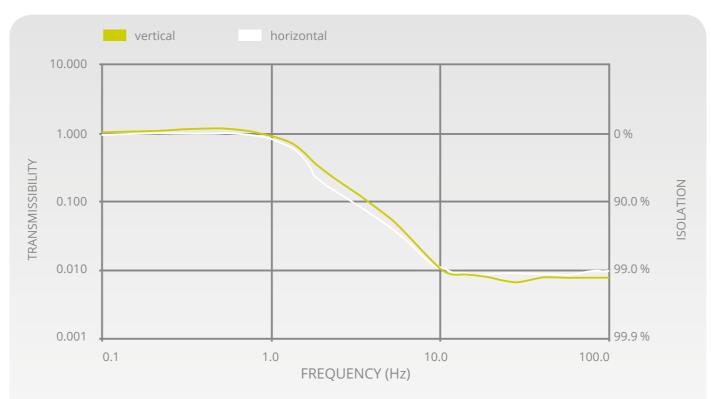


i4MEDIUM



i4LARGE

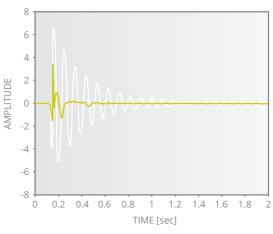




Transmission graph of the halcyonics_i4 measured at a velocity of 100 µm/s with a payload of 20 kg (44 lbs).

KEY FEATURES:

- Isolation in all six degrees of freedom.
- Active vibration isolation starts at 0.6 Hz (passive isolation above 200 Hz).
- Automatic load adjustment and transportation lock.
- Settling time only 0.3 s.



Settling time i4 (green) compared to a conventional air vibration isolation system (white).

- AC power from an electrical outlet is sufficient; no compressed air supply is needed.
- No natural low frequency resonance and, as a result, excellent vibration characteristics also in frequency ranges below 5 Hz.
- Excellent position stability inherent stiffness typically
 20 30 times higher than that of a 1 Hz passive isolator.
- Exceptionally compact dimensions.
- Two-year warranty.
- Long term tests and quality control procedures.



SPECIFICATIONS	i4	i4MEDIUM	i 4LARGE
Dimensions	400 × 500 × 90 mm 15.7 × 19.7 × 3.5 inch	600 × 600 × 90 mm 23.6 × 23.6 × 3.5 inch	550 × 700 × 92 mm 21.7 × 27.6 × 3.6 inch
Load capacity	0 – 120 kg / 0 – 265 lbs	0 – 105 kg / 0 – 232 lbs or 40 – 150 kg / 88 – 331 lbs	0 – 105 kg / 0 – 232 lbs or 40 – 150 kg / 88 – 331 lbs
Weight	20 kg / 44 lbs	37 kg / 82 lbs	40 kg / 88 lbs
Isolation technology	Halcyonics control technology based on piezoelectric type acceleration pickup, fast signal processing and electro-dynamic force transducers.		
Force directions	Active compensation in all six degrees of freedom.		
Isolation performance	> 5 Hz = 25 dB (94.4 %) > 10 Hz = 40 dB (99.0 %)		
Active bandwidth	0.6 – 200 Hz* (passive isolation beyond 200 Hz)		
Settling time	300 ms**		
Response time	0.5 ms***		
Stroke of the actuator	1 mm		
Max. correction forces	Vertical ± 8 N Horizontal ± 4 N		
Max. compensation level	500 μm / sec. at 6 Hz and 60 kg / 132 lbs**		
Repeatability of load adjustment	120 μm		
Table top material	Powder coated aluminum		
Top plate surface flatness	± 0.10 mm over complete surface		
Environmental and operational requirements	Power consumption: Ty Operating temperature: 15 Relative humidity: 0	00 – 240 V / 47 – 63 Hz /pically 40 – 45 W 5 – 40 °C / 59 – 104 °F – 60 % 2,500 m / 8,100 ft	
Electrical safety	CE certified according to directive 2006/95/EC		
EMC	CE certified according to directive 2004/108/EC		
*The low-pass characteristics of the	spring-mass combination dominate tl	ne dynamic behavior of the isolation sy	rstem above 200 Hz. The part of the

*The low-pass characteristics of the spring-mass combination dominate the dynamic behavior of the isolation system above 200 Hz. The part of the active isolation decreases with increasing frequency.

**The settling time and maximum compensation level depend on several conditions such as payload, frequency and load distribution. The mentioned settling time value is exemplary for a centric load of 80 kg. The settling time defines the time until an incoming vibration is compensated.

***The response time determines when the system starts to actively isolate an incoming vibration after detection by the sensors.

HEADQUARTERS GOETTINGEN, GERMAN

Accurion GmbH Stresemannstrasse 30 37079 Goettingen, Germany

 Phone:
 +49(0)551.999 60.0

 Fax:
 +49(0)551.999 60.10

 E-Mail:
 info@accurion.com

 Web:
 www.accurion.com

NORTH AMERICA

20045 Stevens Creek Blvd., Suite 2E Cupertino, CA 95014, USA

Phone/Fax:	(+1)408.642.1446
E-Mail:	info@accurion.com
Web:	www. accurion.com

INDI

Accurion Scientific Instruments Pvt. Ltd Flat 402, WING 2, Balaji Lakeside Marvel #1413/2A, 7th Cross, 1st Main road BHCS layout, Uttarahalli Bangalore 560061, India

Phone:	+91-[0]98.450.04273
E-Mail:	sharma@accurion.com
Web:	www.accurion.com

CHIN

Accurion Scientific Instruments (Shanghai) Co. Ltd. Rm. 502, Xuhui Commercial Building, No. 168, Yude Road Xuhui District Shanghai 200030, China

Phone: +86-(0)21.5017.9099 E-Mail: fz@accurion.cn Web: www.accurion.com.cr